SIL10 Series Single output



DC/DC CONVERTERS 8 to 33W Non-isolated DC/DC Converters

- Current rating of 10A
- Outputs of between 0.8V to 3.3V fixed and flexible
- Applications for 5V or 3.3V input POL converters
- Highest power density available today (117W/in³)
- High efficiency up to 96% achievable on 3.3 Vout
- POL converter that saves board space vertical or horizontal versions
- Industry standard footprint
- Remote sense and remote ON/OFF

The SIL10 series are non-isolated DC/DC converters packaged in a single-in-line footprint giving designers a cost effective solution for conversion from either a 5V or 3.3V input to output voltages of 0.8V to 3.3V. The SIL10 offers both fixed outputs and wide output trim range which allows maximum design flexibility and a pathway for future upgrades. Local voltage conversion by the SIL10 series from existing 5V or 3.3V system voltages eliminates the need for redesign of existing power architectures when voltage requirements change. The SIL10 is designed for applications that include distributed power, workstations, optical network and wireless applications. Implemented using state of the art surface mount technology and automated manufacturing techniques, the SIL10 offers compact size and efficiencies of up to 96%.

2 YEAR WARRANTY

SPECIFICATIONS

All specifications are typical at nominal input, full load at 25°C unless otherwise stated

OUTPUT SPECIFICATIONS

OUTFOR SPECIFICATIO			
Voltage adjustability	Fixed output ver 5Vin with wide to 3.3Vin with wide	im 3.6	±10% W to 0.8V W to 0.8V
Setpoint accuracy			±2.7%
Line regulation			±1.0%
Load regulation			±1.0%
Minimum load			0A
Overshoot/undershoot			None
Ripple and noise 0 to 20MHz BW			mV pk-pk rms max.
Temperature co-efficient		±	0.01%/°C
Transient response			deviation covery to nin ±1.0%
Remote sense		10% Vo com	pensation

INPUT SPECIFICATIONS

Input voltage range		3.0 to 5.5VDC
Input current	No load	70mA
Input current (max.)		8A max. @ lo max. and Vout = 3.3V
Input current ripple		65mA rms
Remote ON/OFF		(See Note 3)
Start-up time		20ms

EMC CHARACTERISTICS

Electrostatic discharge Conducted immunity Radiated immunity	E E
--	--------

EN61000-4-2, IEC801-2 EN61000-4-6 EN61000-4-3

GENERAL SPECIFICATIONS

Efficiency		See table
Insulation voltage		Non-isolated
Switching frequency	Fixed	300kHz typ.
Approvals and standards (pending)		EN60950 UL/cUL60950
Material flammability		UL94V-0
Dimensions	(LxWxH)	50.8 x 7.8 x 12.7mm 2.0 x 0.31 x 0.5 inches
Pin length	Vertical	0.135 ±0.02 in (3.43 ±0.5mm)
Weight		5g (0.18oz)
MTBF	Telecordia	a 332 7,042,000

ENVIRONMENTAL SPECIFICATIONS

Thermal performance	Operating ambient, (See Note 4)	-40°C to +100°C
	Non-operating	-40°C to +125°C

International Safety Standard Approvals



UL/cUL CAN/CSA 22.2 No. E174104 UL60950 file No. E174104



TÜV Product Service (EN60950) Certificate No. TBC. CB report and certificate to IEC60950

NEW Product

SIL10 Series Single output



DC/DC CONVERTERS 8 to 33W M

8 to 33W Non-isolated DC/DC Converters

For the most current data and application support visit www.artesyn.com/powergroup/products.htm

NEW Product

Continuous

Automatic recovery

OUTPUT POWER	INPUT	OUTPUT	OUTPUT CURRENT	OUTPUT CURRENT	EFFICIENCY	EFFICIENCY	EFFICIENCY REGULATION		MODEL NUMBER ^(1, 2)
(MAX.)	VOLTAGE	VOLTAGE	(MIN.)	(MAX.)	(TYP.)	LINE	LOAD		
36.3W	4.5V - 5.5V	3.3V	0A	10A	95%	±1%	±1%	SIL10-05W3V3-V	
36.3W	4.5V - 5.5V	3.3V	0A	10A	95%	±1%	±1%	SIL10-05S3V3-V	
27.5W	3.0V - 5.5V	2.5V	0A	10A	94%	±1%	±1%	SIL10-05S2V5-V	
22W	3.0V - 5.5V	2.0V	0A	10A	93%	±1%	±1%	SIL10-05S2V0-V	
19.8W	3.0V - 5.5V	1.8V	0A	10A	92%	±1%	±1%	SIL10-05S1V8-V	
16.5W	3.0V - 5.5V	1.5V	0A	10A	90%	±1%	±1%	SIL10-05S1V5-V	
13.2W	3.0V - 5.5V	1.2V	0A	10A	88%	±1%	±1%	SIL10-05S1V2-V	
11W	3.0V - 5.5V	1.0V	0A	10A	87%	±1%	±1%	SIL10-05S1V0-V	
8.8W	3.0V - 5.5V	0.8V	0A	10A	84%	±1%	±1%	SIL10-05S0V8-V	

Notes

- 1 The part numbers with a W in the number sequence indicate a wide trim output. For the SIL10-05W3V3 the output voltage range is from 3.6V to 0.8V.
- 2 The standard unit with the suffix '-V' is for vertical mounting. To order a unit with horizontal mounting, please add the suffix '-H' to the model number, e.g. SIL10-05S2V0-H.
- 3 Referenced to ground for shutdown. If pin 6 is high unit will shutdown. If pin 6 is open unit will operate as normal. Converter is guaranteed OFF when control pin is greater than 1.2V.
- 4 Full de-rating curves available in both the Long Form Data Sheet and Application Note 134.

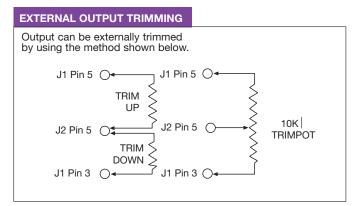
CAUTION: High internal temperatures. Ensure that unit is not user accessible.

J1 PIN CONNECTIONS			
PIN NUMBER FUNCTION			
1	+Vout		
2	+Vout		
3	Remote Sense (+)		
4	+Vout		
5	Ground		
J2 PIN CONNECTIONS			
PIN NUMBER FUNCTION			
1	Ground		
2	+Vin		
3	+Vin		
4	No Pin		
5	Trim		
6	Remote ON/OFF		

PROTECTION

Short-circuit protection

Thermal protection



SIL10 Series Single output



DC/DC CONVERTERS

8 to 33W Non-isolated DC/DC Converters

For the most current data and application support visit www.artesyn.com/powergroup/products.htm

NEW Product

3

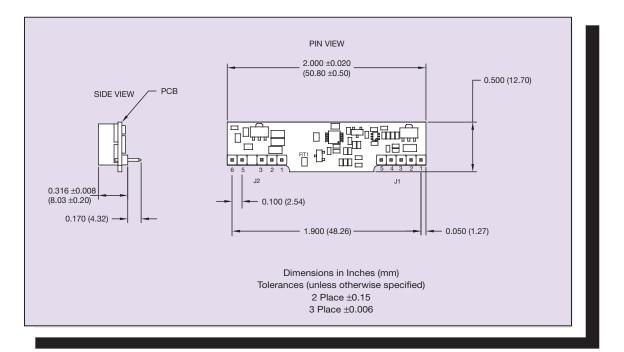


Figure 1: Mechanical Drawing - Horizontal Mount Version

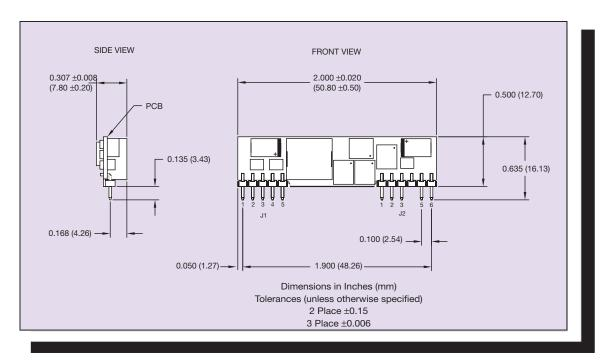


Figure 2: Mechanical Drawing - Vertical Mount Version

Data Sheet © Artesyn Technologies® 2003 The information and specifications contained in this data sheet are believed to be correct at time of publication. However, Artesyn Technologies accepts no responsibility for consequences arising from printing errors or inaccuracies. Specifications are subject to change without notice. No rights under any patent accompany the sale of any such product(s) or information contained herein.

Please consult our website for the following items:

Application Note
Longform Data Sheet